

Product information sheet PLEON 5

Item no. 523676

Benefits



- Timelessly elegant, straight-lined design
- Single bowl with maximum volume thanks to particularly deep bowl
- Continuous, generous tap ledge and low-profile rim
- Easy to clean, flowing transition from the sink's rim to the tap ledge
- High-quality features with drain remote control, covered C-overflow and InFino drain system elegantly integrated and easy-care

Colours



Available colours:

black anthracite rock grey alu metallic white jasmine tartufo coffee

SILGRANIT anthracite

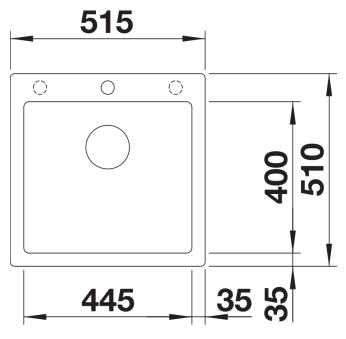
Planning information

- The optional ash compound chopping board can only be placed on the edge of the bowl if the diameter of the kitchen mixer tap is less than 48 mm.

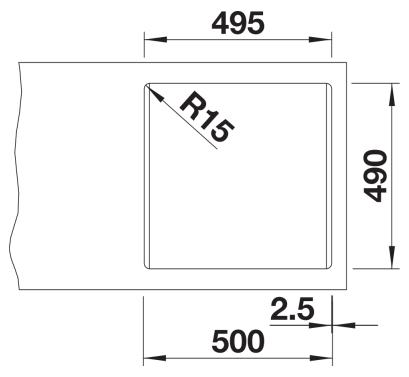
Scope of supply

- waste kit with space-saving pipe
- 3 ½" InFino basket strainer with drain remote control (rotary switch)

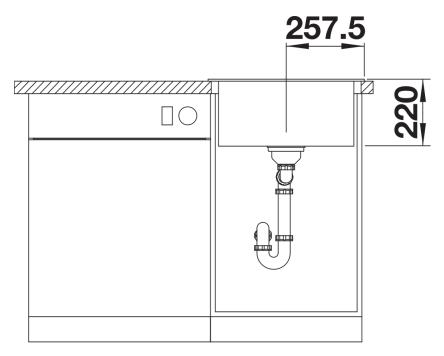
Details



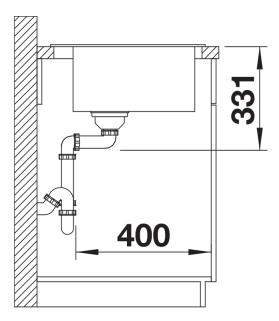
Top view



Cut-out



Front view



Side view